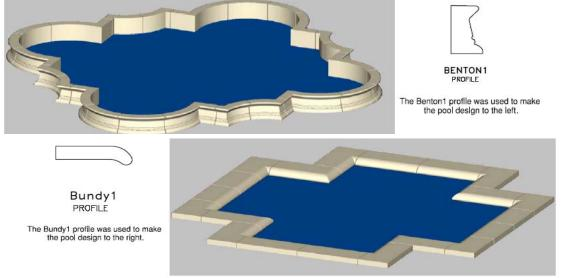
Po	ol Coping Checklist									
Use Generic or Unit Sheets for Pool Copings and other Single Sided Profiles										
	Select the Pool Coping Profile(s)									
	Verify the Unit Size_									
	If used with Pavers, determine Profiles are compatible with Paver sizes									
	Calculate the linear footage of the installation									
	Determine the number of each standard part required for installation									
	(Cope Outside Left, Cope Outside Right, Straight)									
	Calculate quantities of each standard part									
	Select stone color									
Continue for optional inside corners										
	otions Checklist									
Use Ge	neric or Unit Sheets for Pool Coping									
	Field Mitering: Determine whether to field miter inside corners or install cast inside corners									
	Inside Corners: Determine the number of inside corners required for installation (if applicable)									
	(Cope Inside Left, Cope Inside Right)									
This completes Checklist for Pool Coping										
Examp	les:									
	RENTONI									



Definitions

Profile

The outline shape used to make an extrusion for Pool Copings. Shown Below are some of our more popular Profile shapes. If you do not see the shape your looking for, these can be used in 'stacked' combinations, or see your Account Representative for a review of our more than 800 profile shape options.









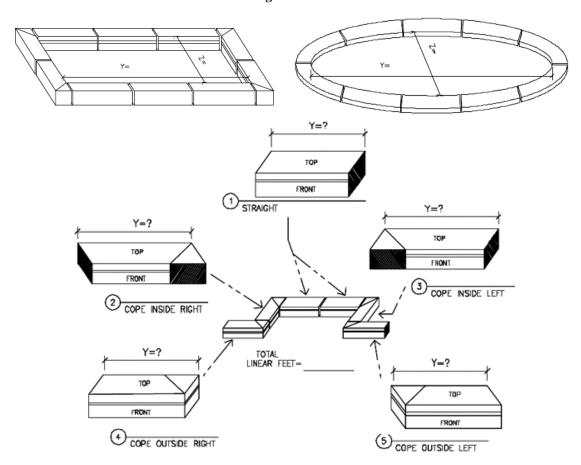






Control Dimensions

Critical dimensions required, verifying that the profiles will fit together, or that the unit will fit where needed. In the case of Pool Coping, primary dimensions for determining order quantity are the linear feet for the entire area to be run against.

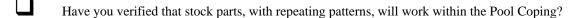


Additional Notations

Secondary Considerations


The following list of questions will help to identify situations that are not typical, but possibly critical.

L	_	Will the	order b	e for	standard	sized	parts	for	cutting	in	the	field	or	order	pre-	-sized	part	s?
---	---	----------	---------	-------	----------	-------	-------	-----	---------	----	-----	-------	----	-------	------	--------	------	----



Have you considered the addition of fountains, urns, or statues with this project?

Have you considered using a double-sided profile? (See Damson example below)





DAMSON1

The Damson1 profile was used to make the pool design to the left.

FAO's

There are currently no Frequently Asked Questions for this product group.



BASIL3

The Damson1 profile was used to make the pool design to the left.

